9<sup>th</sup> November 2020



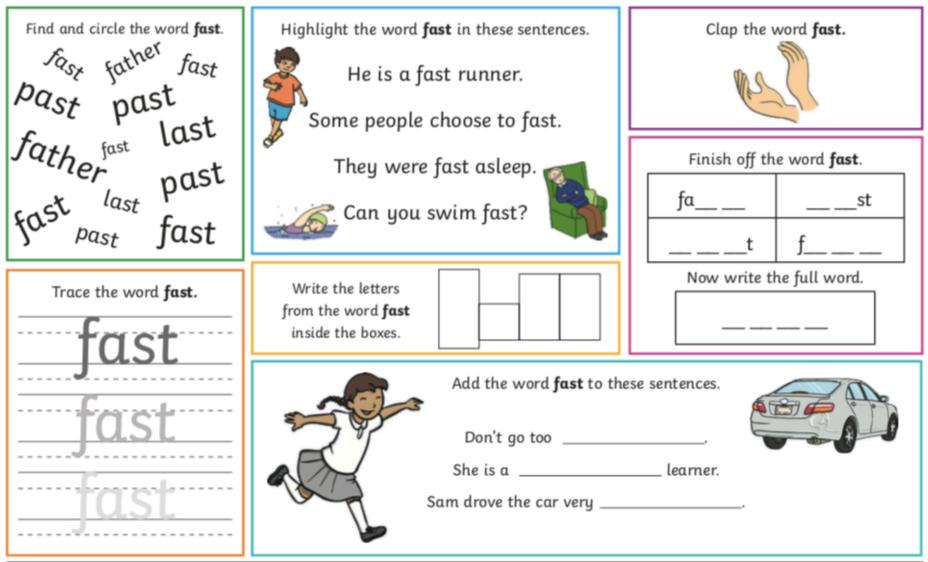
# Spelling, Phonics and Handwriting

Please practise spelling the word on page 2. After you have completed the sheet, write out the word '**fast**' lots of times. You can use bubble writing, different colours or patterns. Try writing it on the garden path using chalk. Then try writing it in your neatest handwriting and remember to use your **3 Friends** pencil grip.

On page 3 you will find some handwriting lines that you might like to use.

On page 4 you will find some phonics activities to complete.

#### **Common Exception Word Activity Mat: fast**

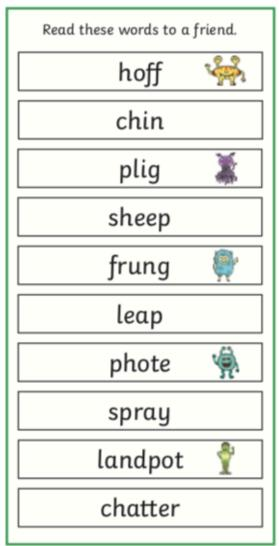


1


## Handwriting lines







| Write the real words next to the chest and the nonsense words next to the bin. |       |      |        |
|--|-------|------|--------|
| lith   | haunt | moin | dush   |
| fight  | chomp | Wess | blank  |
|  |       |      |        |
|  |       |      |        |
| Circle all of the words that contain the <b>ee</b> digraph.                    |       |      |        |
| free night hard street   |       |      |        |
| fair meet coins speak  |       |      |        |
|  |       |      |        |
| Add the sound buttons to these words.  |       |      |        |
| clouds   | thir  | ıg   | spears |



Write a word that contains ure.

### **Reminder:** This is what we mean by sound buttons

# Sound buttons: Used as actions and as written form. A dot for a single phoneme A line for a digraph or trigraph Bridge for split digraph Stay